Series VENTS MF Duo



Two-speed axial low-noise and low energy fans for exhaust ventilation with air flow up to 300 m³/h

Application

Continuous or periodic exhaust ventilation of bathroom, showers, kitchens, and other residential premises.

- Ventilation of premises with high requirements to noise level.
- Permanent low-speed operation mode ensures continuous air exchange in the room.

Ventilation shaft mounting or connection to Ø 100, 125 and 150 mm air ducts.

Design

The casing and the impeller are made of highquality durable plastic, UV resistant.

The aerodynamic design of the impeller ensures high air flow and low noise level.

The fan is equipped with a specially designed backdraft damper to prevent back flow and heat losses during the fan standby.

The fan outlet spigot incorporates specially designed air rectifiers to reduce air turbulence, noise level and increase air pressure.

Motor

Low energy demand from 5 W due to a new twospeed high-efficient motor.

- Ingress protection rating IP44.
- Designed for continuous operation and requires no maintenance.
- Equipped with overheating protection.

Modifications and options

MF L Duo - the motor is equipped with ball bearings to increase the service life (about 40 thousand operating hours) and fan mounting at any angle. The bearings are maintenance-free and contain enough grease for the entire operating period.



MFT1 Duo - equipped with an adjustable high-speed turn-on delay timer (from 0 to 2 minutes) and an adjustable high-speed turn-off delay timer (from 2 to 30 minutes).



MF TH Duo – equipped with an adjustable turn-off delay timer (from 2 to 30 minutes) and a

fixed turn-on delay timer (45 s) with a humidity sensor adjustable from 60 % to 90 %.

Control

Manual:

The fan is operated via a light switch (not included in the delivery set).

Automatic:

By the T1 timer. When the external switch is turned on, the fan switches to a higher speed with a delay of 0 to 2 minutes. When the external switch is turned off, the fan will return to a low speed with a delay of 2 to 30 minutes.

By the humidity sensor and the TH timer. If the humidity level in the room exceeds the sensor threshold (60-90 %), the fan will automatically switch to a higher speed and will continue running until humidity returns to normal levels. Then the fan runs for 5 minutes at a high speed and switches to a low speed. The fan with a timer and TH humidity sensor can also be controlled in manual mode, for example, using the light switch. When the control voltage is applied, the turn-on delay timer is activated for 45 seconds and the fan switches to the second speed. After disconnecting the control voltage, the fan runs for a time set by the turn-off delay timer (from 2 to 30 minutes), and switches to the first speed.

Mounting features

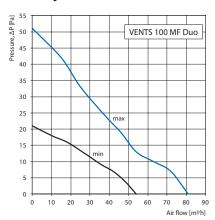
• The fan is mounted directly into the ventilation shaft.

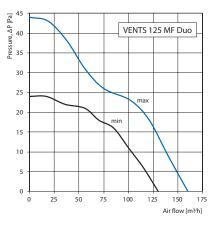
 Flexible duct connection is recommended in case of the remote ventilation shaft location. The air duct is connected to the fan exhaust flange through a clamp.

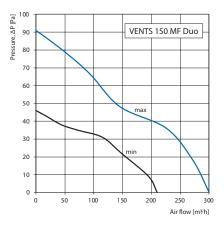
- Wall fixing with screws.
- Suitable for ceiling mounting.

Accessories Backdraft Air ducts Grilles and hoods Speed controllers Clamps damper

Aerodynamic characteristics





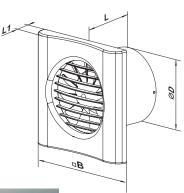


Technical data

Model	Speed	Frequency [Hz]	Voltage [V]	Power [W]	Current [A]	Maximum air flow [m³/h]	RPM [min ⁻¹]	Sound pressure level at 3 m distance [dBA]	Weight [kg]	IP Code
VENTS 100 MF Duo	min.	50	220-240	5	0.030	54	1800	23	0.55	IP44
	max.			8	0.050	81	2100	28		
VENTS 125 MF Duo	min.	50	220-240	10	0.068	130	1100	29	0.78	IP44
	max.			14	0.092	160	1800	33		
VENTS 150 MF Duo	min.	50	220-240	18	0.079	210	1520	29	0.97	IP44
	max.			21	0.085	300	2050	35		

Overall dimensions

Madal	Dimensions [mm]							
Model	ØD	В	L	L1				
VENTS 100 MF Duo	99	150	79	19				
VENTS 125 MF Duo	124	180	85	21				
VENTS 150 MF Duo	148	205	112	23				



Application example



Certificates

CE 🖉 🚱 🚱 🚱 🕼 🔲 IP44 The fans meet the applicable safety and electromagnetic compatibility standards.